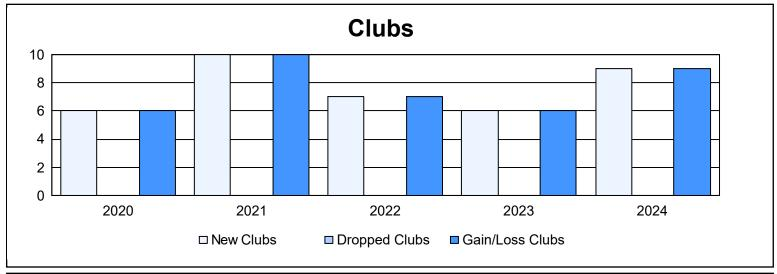
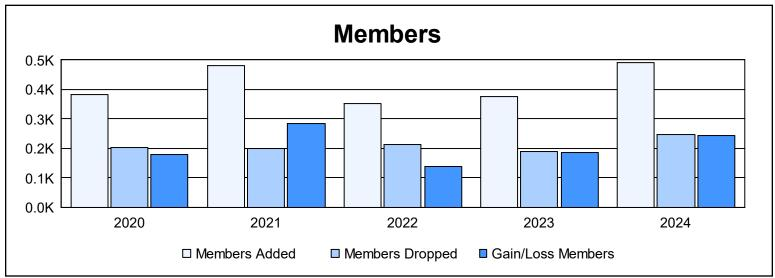
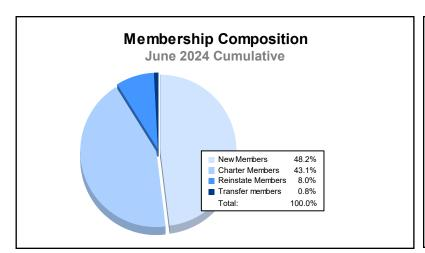
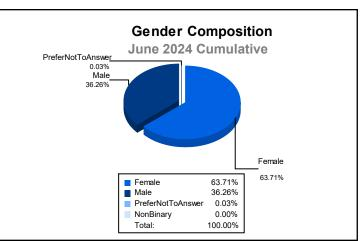
District E 4 As of June 2024 Cumulative

Year	New Clubs	Dropped Clubs	Gain/ Loss Clubs	New Members	Charter Members	Reinstate Members	Transfer Members	Total Member Added	Total Members Dropped	Gain/ Loss Members
2019-2020	6	0	6	242	127	5	9	383	204	179
2020-2021	10	0	10	243	218	19	2	482	199	283
2021-2022	7	0	7	184	163	4	1	352	212	140
2022-2023	6	0	6	219	149	8	1	377	191	186
2023-2024	9	0	9	236	211	39	4	490	247	243
Average	8	0	8	225	174	15	3	417	211	206









MBR0065 Page 2 of 2 9/11/2024 1:36:42PM